

WIREMOLD® Tele-Power® Poles

Bring Wire & Cable Down to Business

Routing power, data, and AV – neatly and simply – from up there to down here; that's what Wiremold® Tele-Power® Poles are all about. Their sole purpose is to get the business end of your wire and cabling needs down to your workstation, equipment, or modular furniture. Specifically, in away-from-the-wall locations in open commercial office areas, schools, labs, stores, nurses stations, and other sites.

Whatever power, data, or A/V wiring you need to bring down to the desk, workstation, or cash registers, Wiremold Tele-Power Poles handle all of your needs effortlessly. For modular office furniture – our poles easily provide the hook up to feed office partitions. The poles are also available with specialized electrical circuits such as dedicated/isolated ground. Vertical drop poles give you the flexibility and capacity to devote both sides of the pole for single or dual service feeds. Legrand/Wiremold offers the broadest selection of open space solutions. With standard, custom and configurable products, you can rest assured that the right solution is readily available and adaptable to your current and future work environments.



The right vertical solution for any situation.

FEATURES & BENEFITS

- Promote sustainable design. Allowing services to be routed to the center of an open space rather than by building a wall increases the use of natural daylight and reduces energy consumption.
- Bring power, data, and A/V services into open space environments quickly & easily. Easy to install. Reduces costs for moves, adds and changes.
- Wide selection of standard options. Stocked in a variety of materials, finishes, sizes, and device configurations. Provides what you want, when you need it.
- **Relocatable.** Ready for service in 30 minutes or less. Can be quickly reconfigured or relocated as work space uses and service needs change.
- **Dual-channel.** Allows a single drop point for access to multiple services.
- Accessory packs included. Furnished with feed fittings, ceiling trim plates, T-Bar mounting hardware, and carpet/floor grippers. Everything you need for a complete and stationary installation accommodating a variety of installation scenarios.
- Custom capabilities. Modify receptacle type and location, change color finish, alter pole heights, add fixture whips and more. Affording you more choice in appearance and configuration.

- On-site configurability. In-field modifications, including adding devices and changing the height, make Tele-Power poles even more flexible.
- A/V Compatibility. 30TP Series are now compatible with A/V devices to allow for a full range of services to your work stations.
- Datacom connectivity options. Accepts industry standard and proprietary devices from a wide range of manufacturers to provide a seamless and aesthetically pleasing interface for voice, data, audio, and video applications at the point of use.
- New TPP-E Series Tele-Power Pole Extenders combine quick installation with easy job-site handling. Snap together 5' sections to create a pole or extend the length of your existing 25TP series pole. These new extenders accommodate a variety of ceiling heights, can ship UPS or air freight for quick & reliable delivery.

New Tele-Power Pole Extenders make transporting and installing power poles a snap, literally.





						POLE SE				
MODIFICATION	30TP-4V	30TC-4V	30TP-2V	30TC-2V	25DTP-4	25DTP-4D	25DTC-4	AMDTP-4	AMDTP-4D	AMTC-4
Can the receptacles in the standard pole be rewired in order to have a two circuit pole with standard duplexes?	Yes	N/A	Yes	N/A	No	Yes	N/A	No	Yes	N/A
Can the receptacles in the standard pole be replaced with other types? (i.e. Hospital Grade, TVSS, GFCI, etc.)	Yes – Using the proper device cover	N/A	Yes – Using the proper device cover	N/A	Yes – with 2507C Bracket & only with NEMA duplex receptacles	Yes - only with NEMA duplex receptacles	N/A	Yes – with 2507C Bracket & only with NEMA duplex receptacles	Yes - only with NEMA duplex receptacles	N/A
Can receptacles be added to blank poles?	N/A	Yes	N/A	Yes – Using the proper device cover	N/A	N/A	Yes	N/A	N/A	Yes
Can blank poles be used for furniture feed applications by field punching KOs on poles for power and voltage?	N/A	Yes	N/A	Yes	N/A	N/A	Yes	N/A	N/A	Yes
Can more than one add-on device cover be used?	N/A	N/A	N/A	N/A	Yes	Yes	N/A	Yes	Yes	N/A
Can receptacles be installed in both sides of the pole?	Yes – Power only on both sides	Yes – Power only on both sides	N/A	N/A	No	No	N/A	No	No	N/A
Can poles be field cut for use in lower ceiling applications?	Yes*	Yes*	Yes*	Yes*	Yes*	Yes*	Yes*	Yes*	Yes*	Yes*
Can poles be mounted to hard or open ceilings?	Yes**	Yes**	Yes**	Yes**	Yes**	Yes**	Yes**	Yes**	Yes**	Yes**

^{*} Review instruction sheet for instructions for cutting poles.

NOTE: All receptacles, additions, rewiring and other electrical modifications must be made by a qualified electrician in accordance with the NEC or other applicable local codes and adhering to the wire fill capacity charts for the respective pole.

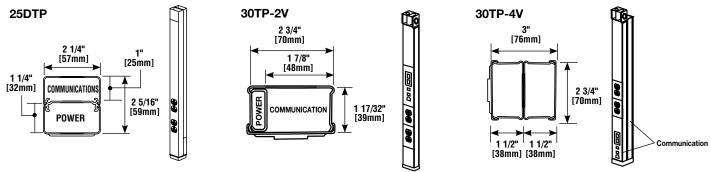


Specially-designed Tele-Power Poles can be fitted with lighted signage while also bringing power and data to cash wraps and counter areas, or used to feed services to display cases, photo kiosks and price check stations.

^{**} Pole housing cannot be penetrated. Ceiling mounting hardware must provide firm support and must be supplied by installer.

Steel Tele-Power Poles

Steel Tele-Power Poles are the workhorse of vertical wire and cable management solutions. They are available either prewired with electrical devices or as blanks to feed services to other wire and cable management systems, such as electrified modular furniture. As the long time industry standard, steel Tele-Power Poles are available with an ivory enamel finish and are available in a variety of lengths. They also offer the flexibility of field configuration or can be customized to customer specifications.



NOTE: Custom colors, other lengths (20' [6.1m] max.) or additional circuits are available on custom orders.

Consult factory for more information. Can be factory or field wired with many commercially available devices.

	2	5DTP	& 30TP	Series 7	Гele-F	ower	Pole	s Wire	e Fill	Capa	cities					
CATALOG NUMBER	NUMBER & TYPE OF POWER OUTLETS	POLE Inches	HEIGHT [mm]	FINISH		Size THWN #12		it 5 [5.6mm] 40%**		at 6 [6.3mm] 40%**		58/U [5.0mm] 40%**		2A/U [6.1mm] 40%**		G6/U [6.9mm] 40%**
25DTP-4 25DTP-412 25DTP-415 25DTP-E10	Two Duplex Receptacles (20A, 125V)	10' 5" 12' 5" 15' 5" 10' 5"	[3.175m] [3.780m] [4.700m] [3.175m]	Ivory/Gray Ivory/Gray Ivory/Gray Ivory/Gray	10 10 10 10	15 15 15 15	10 10 10 10	19 19 19 19	9 9 9	17 17 17 17	13 13 13 13	25 25 25 25 25	8 8 8 8	16 16 16 16	7 7 7 7	13 13 13 13
25DTP-4D	Two Duplex Receptacles (20A, 125V), One Dedicated/Isolated & One Standard Branch Circuit	10' 5"	[3.175m]	Ivory/Gray	10	15	10	19	9	17	13	25	8	16	7	13
25DTP-4ACT	Two Duplex Receptacles (20A, 125V), One Communications Insert Mounting Adapter, Two Blank Inserts & Labeling Supplies	10' 5"	[3.175m]	Ivory/Gray	10	15	10	19	9	17	13	25	8	16	7	13
30TP-2V 30TP-212V 30TP-215V	Two Duplex Receptacles (20A, 125V)	10' 5" 12' 5" 15' 5"	[3.175m] [3.780m] [4.700m]	lvory lvory lvory	9 9	14 14 14	61 61 61	31 31 31	13 13 13	26 26 26	20 20 20	40 40 40	13 13 13	25 25 25	10 10 10	20 20 20
30TP-4V 30TP-412V 30TP-415V 30TP-4V3S2 30TP-412V3S2	Two Duplex Receptacles (20A, 125V)	10' 5" 12' 5" 15' 5" 10' 5" 12' 5"	[3.175m] [3.780m] [4.700m] [3.175m] [3.780m]	lvory lvory lvory lvory lvory	18 18 18 18 18	18 18 18 18 18	19 19 19 19 19	37 37 37 37 37	15 15 15 15 15	30 30 30 30 30	24 24 24 24 24 24	47 47 47 47 47	15 15 15 15 15	30 30 30 30 30	12 12 12 12 12	24 24 24 24 24

^{* 20%} cable fill is calculated to approximate reduction in cable capacity due to connectors mounted within pole section that may restrict cross-sectional areas.

^{** 40%} cable fill is the maximum designed cable fill based on a proposed revision to TIA/EIA 569-A.

	25DTC & 30TC Series Vertical Drop Poles Communications Fill Capacities												
				Cat	5	Cat	6	RG5	58/U	RG6	2A/U	RG	6/U
CATALOG	POLE	HEIGHT		0.22"	[5.6mm]	0.25"	[6.3mm]	0.195"	[5.0mm]	0.242"	[6.1mm]	0.270"	[6.9mm]
NUMBER	Inches	[mm]	FINISH	Sm. Comp.	Lg. Comp.								
25DTC-4	10' 5"	[3.175m]	Ivory/Gray	19	26	16	22	25	33	16	21	12	17
25DTC-412	12' 5"	[3.780m]	Ivory/Gray	19	26	16	22	25	33	16	21	12	17
25DTC-415	15' 5"	[4.700m]	Ivory/Gray	19	26	16	22	25	33	16	21	12	17
25DTC-E10	10' 5"	[3.175m]	Ivory/Gray	19	26	16	22	25	33	16	21	12	17
30TC-2V	10' 5"	[3.175m]	Ivory	n/a	33	n/a	30	n/a	47	n/a	30	n/a	24
30TC-212V	12' 5"	[3.780m]	Ivory	n/a	33	n/a	30	n/a	47	n/a	30	n/a	24
30TC-215V	15' 5"	[4.700m]	Ivory	n/a	33	n/a	30	n/a	47	n/a	30	n/a	24
30TC-4V	10' 5"	[3.175m]	Ivory	37	37	30	30	47	47	30	30	24	24
30TC-412V	12' 5"	[3.780m]	Ivory	37	37	30	30	47	47	30	30	24	24
30TC-415V	15' 5"	[4.700m]	Ivory	37	37	30	30	47	47	30	30	24	24
30TC-3S2	10' 5"	[3.175m]	Ivory	37	37	30	30	47	47	30	30	24	24
30TP-412V3S2	12' 5"	[3.780m]	Ivory	37	37	30	30	47	47	30	30	24	24

Steel Tele-Power Poles (continued)

Steel Tele-Power Poles Ordering Information

Description/Specifications

25DTP-4 25DTP-4-DG 25DTP-412 25DTP-412-DG 25DTP-415

Catalog No./Item



Tele-Power Pole - Twocompartment pole (power and communications). Nominal material thickness .030" [0.8mm]. Ivory or gray bootbase. Factory wired with fed-specgeneral grade 20A125V duplex style receptacles. An 8" [203mm] cover at top front of pole is removable for making power wiring connections. KOs provided in removable cover for RJ11/RJ45 and modular furniture communication connectors. Mounting hardware, entrance end plate and two ceiling trim plates furnished. Available in standard lengths of 10' 5" [3.2m] (25DTP-4), 12' 5" [3.8m] (25DTP-412) and 15' 5" [4.7m] (25DTP-415). Also increase the length of any 25 Series pole with the 25DTC-E5

25DTP-4ACT 25DTP-4ACT-DG **Tele-Power Pole** – Identical to 25DTP-4 except with one communications insert mounting adapter and two (2) blank inserts & labels.

Tele-Power Pole Extender.

25DTP-4D 25DTP-4D-DG **Tele-Power Pole** – Identical to 25DTP-4 except has one 20A 125V dedicated/isolated ground duplex receptacle and one 20A 125V standard duplex receptacle.

25DTP-E10 25DTP-E10-DG



Two sections of a two-compartment (power and communication) pole (5' 4" [1.626m] base + 5' [1.524m] extender) assembles to form a 10' 4" [3.148m] pole. Nominal material thickness .040" [1.0mm]. Ivory or gray boot base. Factory wired with fed-spec general grade 20A 125V duplex style receptacles. An 8" [203mm] cover at top front (power side) of pole is removable for making power wiring connections. KOs provided in removable cover for RJ11/RJ45 and modular furniture communication connectors. Mounting hardware, entrance end plate and two ceiling trim Front Back plates furnished.

NOTE: Custom colors, custom lengths (20' [6.1m] max.) or additional circuits are available on custom order. Consult factory for more information. Can be factory or field-wired with many commercially available devices.


Catalog No./Item

30TP-2V 30TP-212V

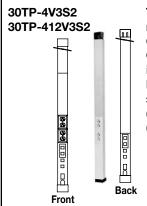


Description/Specifications

Tele-Power Pole – Two-compartment pole (power and communications). Nominal material thickness .040" [1.0mm]. Factory wired with two specification grade 20A, 125V duplex receptacles. Mounting hardware, entrance end fitting, and ceiling trim plate furnished. Available in standard lengths of 10' 5" [3.2m] (30TP-2V) and 12' 5" [3.8m] (30TP-212V).



Tele-Power Pole – Two-compartment pole (one power; one communication with crossover below power devices). Nominal material thickness .040" [1.0mm]. Factory wired with two specification grade 20A, 125V duplex receptacles. Mounting hardware, entrance end fitting, and ceiling trim plate furnished. Available in standard lengths of 10' 5" [3.2m] (30TP-4V) and 12' 5" [3.8m] (30TP-412V).



Tele-Power Pole – Two duplex receptacles (20A, 125V). One Ortronics® Series II adapter. One Ortronics® Series II dual Cat. 5e insert, two blank inserts and labeling supplies. Available in standard lengths of 10¹ 5" [3.2m] (30TP-4V3S2) and 12¹ 5" [3.8m] (30TP-412V3S2).



Wiremold Tele-Power Poles offer relocation flexibility to support open office designs. Quickly and easily reconfigure poles to meet changes in floor plans or capacity needs.

Steel Tele-Power Poles (continued)

Steel Vertical Drop Poles Ordering Information

Catalog No./Item

25DTC-4 25DTC-4-DG 25DTC-412 25DTC-412-DG 25DTC-415

25DTC-415-DG

Description/Specifications

Blank Steel Pole - Twocompartment pole. Nominal material thickness .040" [1.0mm]. Ivory or gray boot base. Furnished unwired without outlets. Mounting hardware, entrance end plate and ceiling trim plates furnished. Available lengths: 10' 5" [3.2m] (25DTC-4), 12' 5" [3.8m] (25DTC-412) and 15' 5" [4.7m] (25DTC-415).

30TC-2V 30TC-212V 30TC-215V



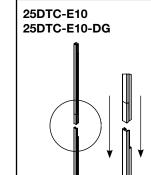
Blank Steel Pole - Singlecompartment pole. Furnished unwired without outlets. Nominal wall thickness .040" [1.0mm]. Mounting hardware, entrance end fitting, and ceiling trim plate furnished. Available lengths: 10' 5" [3.2m] (30TC-2V), 12' 5" [3.8m] (30TC-212V) and 15' 5" [4.7m] (30TC-215V).

30TC-4V 30TC-412V 30TC-415V



Blank Steel Pole - Twocompartment pole. Furnished unwired without outlets. Nominal wall thickness .040" [1.0mm]. Mounting hardware, entrance end fitting, and ceiling trim plate furnished. Available lengths: 10' 5" [3.2m] (30TC-4V), 12' 5" [3.8m] (30TC-412V) and 15' 5" [4.7m] (30TC-415V).

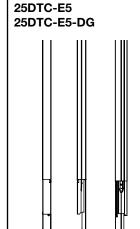
NOTE: All poles have removable cover sections with KOs for modular jacks and openings to accept modular furniture adapters for communication devices.



Catalog No./Item

Description/Specifications

Blank Steel Tele-Power Pole Extender - Two sections of a twocompartment pole (5' 4" [1.626m] base and 5' [1.52m] extender) assembles to form a 10' 4" [3.148m] pole. Nominal material thickness .040" [1.0mm]. Ivory or gray boot base. Furnished unwired without outlets. Mounting hardware, entrance end plate and ceiling trim plate furnished. An 8" [203mm] cover at top of pole is removable for making power wiring connections.



Side

Back

Front

Blank Steel Tele-Power Pole **Extender –** Two-compartment extender mounts onto existing 25DTP or 25DTC series pole. Nominal material thickness .040" [1.0mm]. Furnished unwired without outlets. Use existing pole mounting hardware, entrance end plate and ceiling trim plate. Available in 5' [1.524m] length. Can be cut to desired length.





Wiremold Tele-Power Poles offer a wide variety of custom and service configuration options to accommodate most installation requirements.

Steel Tele-Power Poles (continued)

A full range of accessories enables fast and easy field configurability. Additional receptacles or devices can be added to existing poles for maximum flexibility. While the new Tele-Power Pole Extender allows for easy, on-site modifications to accommodate a variety of height requirements.

		Accessories	s for Steel Tele-Po	wer Poles Ord	lering Info	rmation
Catalog No.	/Item	Description/Sp	ecifications	Catalog No.	/Item	Description/Specifications
AMDTP-A 25DTP-A		Power Poles. In mounting brack	eptacles or ing modular Tele- cludes receptacle et. Face diameter acle: 1.38" -1.40"	30TP-C	ů °	Single Gang Cover – Accepts up to 30A shallow-style device and flushplate. G3007 Device Bracket included. Ivory finish. Used to mount industry standard straight and angled communication faceplates.
	25DTP-A AMDTP-A	Ivory Steel (25DTP-4) Anodized Aluminum (AMDTP-4)	1" x 2 1/4" x 28" [25mm x 57mm x 711mm]	30TP-J	Image: Control of the	Single Receptacle Cover – For field installation of single receptacles with face diameters of 1.56" [40mm] diameter. G3007
AMDTP-B 25DTP-B			eptacles or ing modular Tele-			Device Bracket included. Ivory finish.
00000	25DTP-B AMDTP-B	COLOR Ivory Steel (25DTP-4) Anodized Aluminum (AMDTP-4)	DIMENSIONS 1" x 2 1/4" x 28" [25mm x 57mm x 711mm]	30TP-L	ů o	Rectangular Device Cover – Rectangular faceplate to accommodate Sentrex surge receptacles, GFCI and other decorator style devices. G3007 Device Bracket included. lvory finish.
AMDTP-L 25DTP-L	25DTP-L AMDTP-L		eptacles or ing modular Tele- cludes receptacle	25DTC-3S2		Data & A/V Add-On Cover for 25DTP Series Poles – Accepts Ortronics® Series II Modular Connectivity Solutions.
30TP-A	° °	receptacle cove of receptacles v of 1.38" - 1.40"	ncle Cover – Single r fro field installation with face diameters [25mm - 36mm]. Bracket included.	25DTC-CVR		Data & A/V Add-On Cover for 25DTP Series Poles – Accepts discrete jacks.
30TP-B				30TC-CVR		Data & A/V Add-On Cover for 30TC Series Poles – Accepts discrete jacks.

Accessories for Steel Tele-Power Poles Ordering Information (continued) Catalog No./Item Catalog No./Item **Description/Specifications Description/Specifications** 30TP-AAP Add-On A/V Cover -CM-SAP Data & A/V Add-On Cover for Accepts three (3) Extron® 30TC Series Poles -Electronics AAP plates 12" L x Single-gang, angled faceplate 2.75" W [305mm x 70mm]. Includes accepts CM Series Connectors. three adapters to accommodate (Requires 30TP-C Mounting Plate.) Ortronics® or Wiremold Open System devices. 25AM10FO Data & A/V Add-On Cover for 25DTP Series Poles -2" [51mm] radius control Entrance 30TP-MAAP Add-On A/V Cover -End Fitting. Accepts five (5) Extron® Electronics MAAP plates 12" L x 2.75" W [305mm x 70mm]. Includes three adapters to accommodate Ortronics® or Wiremold Open System devices. 25AM-AP Replacement Accessory Pack -30TP-AP For 25DTP and 25DTC Series Poles (25AM-AP) or 30TP-2 and 30TP-4 Series Poles (30TP-AP). CM-SFP Data & A/V Add-On Cover for Includes: gripper pad, ceiling 30TC Series Poles trim plate, bracket and grommet. Single-gang faceplate accepts CM

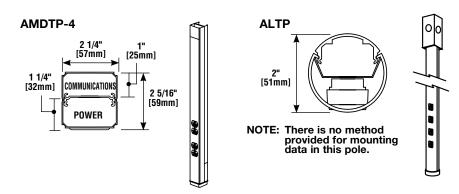


25DTP Kit with 8" [203mm] hole cut cover and mounting adapter

Series Connectors. (Requires 30TP-C Mounting Plate.)

Aluminum Tele-Power Poles

When looking to dress up a vertical solution, Tele-Power Poles with a satin anodized aluminum finish in either rectangular or round styles can provide the answer. Light weight aluminum construction makes these poles easy to install and maneuver on the job site. Available prewired with electrical devices or blank to drop services feeding another wire and cable management system, such as electrified modular furniture. A full range of accessories enables field configurability, or have them delivered to your specifications.



NOTE: Custom colors, other lengths (20' [6.1m] max.) or additional circuits are available on custom order. Consult factory for more information. Can be factory or field wired with many commercially available devices.

	Aluminum Tele-Power Poles Wire Fill Capacities															
CATALOG NUMBER	NUMBER & TYPE OF POWER OUTLETS	POLE Inches	HEIGHT [mm]	FINISH	Wire THHN/ #10	Size THWN #12		at 5 [5.6mm] 40%**		at 6 [6.3mm] 40%**		58/U [5.0mm] 40%**		2A/U [6.1mm] 40%**		G6/U [6.9mm] 40%**
AMDTP-4 AMDTP-412 AMDTP-415 AMDTP-4D	Two Duplex Receptacles (20A, 125V) Two Duplex Receptacles (20A, 125V), One Dedicated/ Isolated & One	10' 5" 12' 5" 15' 5" 10' 5"	[3.175m] [3.780m] [4.700m] [3.175m]	Satin Anodized Aluminum Satin Anodized Aluminum	10 10 10	15 15 15 15	10 10 10	19 19 19 19	8 8 8	16 16 16 16	13 13 13	25 25 25 25	8 8 8	16 16 16 16	7 7 7	13 13 13 13
ALTP-2S	Standard Branch Circuit Four Single Receptacles	10' 4"	[3.150m]	Satin Anodized Aluminum	_	_	2	5	2	4	3	6	2	4	1	3

^{* 20%} cable fill is calculated to approximate reduction in cable capacity due to connectors mounted within pole section that may restrict cross-sectional areas.

^{** 40%} cable fill is the maximum designed cable fill based on a proposed revision to TIA/EIA 569-A.



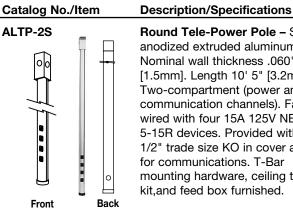
Use Wiremold Tele-Power Poles to deliver multiple services to your desired point-of-use or simply as a feeder system for modular furniture.

Aluminum Tele-Power Poles (continued)

	Aluminum Vertical Drop Poles Communications Fill Capacities												
CATALOG NUMBER	POLE Inches	HEIGHT [mm]	FINISH	Ca 0.22" Sm. Comp.	t 5 [5.6mm] Lg. Comp.	0.25" Sm. Comp.	t 6 [6.3mm] Lg. Comp.	RG5 0.195" Sm. Comp.	[5.0mm]	RG62 0.242" Sm. Comp.	[6.1mm]	RG 0.270" Sm. Comp.	6/U [6.9mm] Lg. Comp.
AMDTP-4 AMDTP-412 AMDTP-415	10' 5" 12' 5" 15' 5"	[3.175m] [3.780m] [4.700m]	Satin Anodized Aluminum	10 10 10	19 19 19	8 8 8	16 16 16	13 13 13	25 25 25	8 8 8	16 16 16	7 7 7	13 13 13
ALTP-2S	10' 4"	[3.150m]	Aluminum	10	10 8 13 8 6							3	
NP800C-12-2B NP800C-12-8B NP800C-15-2B	10' 2" 12' 8" 15' 2"	[3.098m] [3.860m] [4.620m]	Aluminum	Please see Chart on the next page for Wire & Cable Capacities of the various configurations of the NP800 Series Poles.									

Aluminum Tele-Power Poles Ordering Information Catalog No./Item **Description/Specifications** AMDTP-4 Tele-Power Pole - Two-AMDTP-412 compartment pole (power and AMDTP-415 communications). Nominal material thickness .050" [1.8mm]. Length: 10' 5" [3,2m]. Factory wired with fed-spec general grade 20A125V duplex style receptacles. An opening for communications and a 1/2" [12.7mm] hole for power is provided at top. The 8" [203mm] cover at the top front of the pole is removable for making power wiring connections. Communication KOs provided for RJ11/RJ45 and modular furniture connectors. Mounting hardware, entrance end Back plate and two ceiling trim plates furnished. Available in standard lengths of: 10' 5" [3.2m] (25DTP-4), 12' 5" [3.8m] (25DTP-412) and 15' 5" [4.7m] (25DTP-415). AMDTP-4D Tele-Power Pole - Identical to AMDTP-4 except factory wired with one 20A 125V dedicated/ isolated ground duplex receptacle and one 20A 125V standard duplex receptacle.

NOTE: Custom colors, custom lengths (20' [6.1m] max.) or additional circuits are available on custom order. Consult factory for more information. Can be factory or field wired with many commercially available devices.



Round Tele-Power Pole - Satin anodized extruded aluminum pole. Nominal wall thickness .060" [1.5mm]. Length 10' 5" [3.2m]. Two-compartment (power and communication channels). Factory wired with four 15A 125V NEMA 5-15R devices. Provided with one 1/2" trade size KO in cover at base for communications. T-Bar mounting hardware, ceiling trim

AMDTP-4-C (10' 5" [3.2m] Length) **AMDTP-412-C** (12' 5" [3.8m] Length) **AMDTP-415-C** (15'5" [4.7m] Length)

Tele-Power Pole - Available in Canada Only. Twocompartment pole (power and communications). Nominal material thickness .050" [1.8mm]. Length: 10'5" [3.2m]. Factory wired with 15A 125V fed-spec general grade duplex style receptacles. An opening for communication and a 1/2" [12.7mm] hole for power is provided at top. The 8" [203mm] cover at top front of pole is removable for making power wiring connections. Communication KOs provided for RJ11/ RJ45 and modular furniture connectors. Mounting hardware, entrance end fitting, and ceiling trim plates furnished. Anodized aluminum finish. Maximum ceiling height 10' [3m]. Comes with a 10' [3.0m] cord.

Aluminum Tele-Power Poles (continued)

Aluminum Vertical Drop Poles

A full range of accessories enables fast and easy field configurability. Additional receptacles or devices can be added to existing poles for maximum flexibility. The NP800 pole is the epitome of flexibility, featuring a snap-in divider which permits up to six channels of varying sizes and accommodates up to 60A devices (#6 AWG max). The NP800 may be wired with up to 12 receptacles with the number of circuits limited by the feed method.

	Aluminum Vertical Drop	Po	les Ordering Inforn	nation
Catalog No./Item	Description/Specifications		Catalog No./Item	Description/Specifications
AMTC-4 AMTC-412 AMTC-415 CUSTOM OPTIONS: Features such as colors or other lengths (20' [6.1m] maximum) available on custom orders.	Blank Aluminum Pole – Two-compartment pole. Nominal material thickness .050" [1.8mm]. Furnished unwired without outlets. Two 8" [203mm] removable covers with KOs for modular jacks and modular furniture communication outlets. Mounting hardware, entrance end plate, and ceiling trim plates furnished. Available lengths: 10' 5" [3.2m] (AMTC-4), 12' 5" [3.8m] (AMTC-412) 15' 5" [4.7m] (AMTC-415).		ALTC-2S ALTC-20W ALTC-2P	Blank Round Aluminum Pole – Nominal wall thickness .060" [1.5mm], length 10'3" [3.1mm]. ALTC-2S has a satin anodized finish and ALTC-2P has a polished aluminum finish. Provided with one 1/2" [12.7mm] trade size KO at base. T-bar mounting hardware, ceiling trim kit, foot assembly, and grommet included. Feed box not furnished.
NP800C-10-2B NP800C-12-8B NP800C-15-2B	Blank Aluminum Pole – Two-compartment large capacity pole. Furnished unwired without outlets. Box ended with industry sized knockouts. Standard heights: 10'2" [3.1m] (NP800C-10-2B), 12'8" [3.9m] (NP800C-12-8B), 15'2" [4.6m] (NP800C-15-2B). Other heights available – consult factory. 30" [762mm] communication cover with industry standard knockouts.			

	Accessories for Alı	uminum Tele-Power Pole	es Ordering Information
Catalog No.	Item Description/Specific	ations Catalog I	No./Item Description/Specifications
AMDTP-A 25DTP-A	Add-On Power Cove Add power receptacle devices to existing me Power Poles. Includes mounting bracket. Fa of single receptacle: 1 [35mm - 36mm].	es or odular Tele- s receptacle ce diameter	Single Gang Cover – Accepts up to 30A shallow-style device and flushplate. G3007 Device Bracket included. Ivory fishs. Used to mount industry standard straight and angled communication faceplates.
AMDTP-B 25DTP-B	25DTP-A Ivory Steel (25DTP-4) 1" x	30TP-J 30TP-J 30TP-J so or odular Tele-	Single Receptacle Cover – For field installation of single receptacles with face diameters of 1.56" [40mm] diameter. G3007 Device Bracket included. Ivory finish.
8	mounting bracket. COLOR D 25DTP-B Ivory Steel (25DTP-4) 1"	30TP-L 30TP-L 30TP-L 30TP-L 30TP-L	Rectangular Device Cover – Rectangular faceplate to accommodate Sentrex surge receptacles, GFCI and other decorator style devices. G3007 Device Bracket included. Ivory finish.
AMDTP-L 25DTP-L	25DTP-L Ivory Steel (25DTP-4) 1" :	es or odular Tele-	·
30TP-A	Single Receptacle C receptacle cover fro fi of receptacles with fa of 1.38" - 1.40" [25mi G3007C Device Brack Ivory finish.	leld installation ce diameters m - 36mm].	Data & A/V Add-On Cover for 25DTP Series Poles – Accepts discrete jacks.
30TP-B	installations of 15A ar receptacles. G3007C Bracket included. Ivo	nd 20A duplex Device	Data & A/V Add-On Cover for 30TC Series Poles – Accepts discrete jacks.

atalog No./	ltem	Description/Specifications	Catalog No./Item	Description/Specifications
OTP-AAP		Add-On A/V Cover – Accepts three (3) Extron® Electronics AAP plates 12" L x 2.75" W [305mm x 70mm]. Includes three adapters to accommodate Ortronics® or Wiremold Open System devices.	CM-SAP	Data & A/V Add-On Cover for 30TC Series Poles – Single-gang, angled faceplate accepts CM Series Connectors. (Requires 30TP-C Mounting Plat
0ТР-МААР		Add-On A/V Cover – Accepts five (5) Extron _® Electronics MAAP plates 12" L x 2.75" W [305mm x 70mm]. Includes three adapters to accommodate Ortronics [®] or Wiremold Open System devices.	25AM10FO	Data & A/V Add-On Cover for 25DTP Series Poles – 2" [51mm] radius control Entrance End Fitting.
CM-SFP		Data & A/V Add-On Cover for		Replacement Accessory Pack For 25DTP and 25DTC Series Poles (25AM-AP) or 30TP-2 and 30TP-4 Series Poles (30TP-AP). Includes: gripper pad, ceiling
		30TC Series Poles – Single-gang faceplate accepts CM Series Connectors. (Requires 30TP-C Mounting Plate.)		trim plate, bracket and grommet.

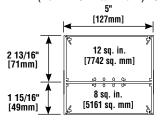
Aluminum Vertical Drop Poles Ordering Information (continued)

Catalog No./Item

Description/Specifications

NP800

Jumbo Tele-Power Pole – Two separate compartments can accommodate up to 60A devices (#6 AWG maximum). Snap-in divider permits up to six channels of varying sizes.



General Specifications:

Receptacles: Each pole compartment may be wired with up to 12 receptacles, with the number of circuits limited by the feed method.

Feed method: All poles are provided with a utility box (4" x 4" x 2 1/8" [102mm x 102mm x 54mm]) for all poles with a cord up to 10' [3m].

Accessories: Ceiling trim plates, pole clamp, and

non-adjustable foot with carpet gripper/adhesive pad furnished.

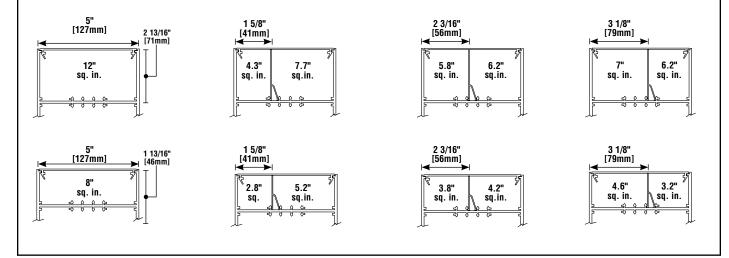
	NP800 SERIES WIRE FILL CAPACITIES FOR COMMUNICATIONS														
CABLE TYPE		UNSHIEL	DED TWIS	TED PAIR	(24 AWG)		SHIELD	ED TWIST	ED PAIR		COAXIA	L CABLE		TWINAX	FIBER*
Description Nom. O.D. Inches	Cat 3 2 Pair 0.14	Cat 3 3 Pair 0.15	Cat 3 4 Pair 0.19	Cat 5 4 Pair 0.22	Cat 6 4 Pair 0.25	Cat 3 4 Pair 0.41	Type 1 22 AWG 0.39	Type 2 22 AWG 0.465	Type 3 22 AWG 0.245	RG58/U 20 AWG 0.195	RG58/U 22 AWG 0.242	RG6/U 22 AWG 0.242	RG6/U 18 AWG 0.27	100 OHM 0.33	0.19
Capacity of Cross-Section (IN²)															
2.4	62	54	33	25	19	7	8	5	20	32	20	20	16	11	33
2.8	72	63	39	29	22	8	9	6	23	37	24	24	19	13	39
3.2	83	72	45	33	26	9	10	7	27	42	27	27	22	14	45
4.2	109	95	59	44	34	12	14	9	35	56	36	36	29	19	59
4.3	111	97	60	45	34	13	14	10	36	57	37	37	30	20	60
4.8	124	108	67	50	38	14	16	11	40	64	41	41	33	22	67
5.0	129	113	70	52	40	15	16	11	42	66	43	43	34	23	70
5.2	135	117	73	54	42	15	17	12	44	69	45	45	36	23	73
5.8	150	131	81	61	46	17	19	13	49	77	50	50	40	27	81
6.2	161	140	87	65	50	18	20	14	52	83	53	53	43	28	87
7.0	181	158	98	73	56	21	23	16	59	93	60	60	48	32	98
7.7	200	174	108	81	62	23	25	18	65	103	66	66	53	36	108
8.0	207	181	112	84	64	24	26	18	67	107	69	69	55	37	112
12.0	311	271	169	126	96	36	40	28	101	160	104	104	83	56	169

^{*}Two Strand (Duplex) Multimode, 625/125µm. Capacity range is calculated at 40% of raceway areas as stated in the Commercial Buildings Standard for Telecommunication Pathways and Spaces, EIA/TIA 569-A.

NP800 SERIES WIRE FILL CAPACITIES FOR POWER											
	WIRE SIZE										
	THHN/THWN	40% FILL	CIRCUITS								
POWER WIRING	10 AWG	12	4								
	12 AWG	13	4								
	14 AWG	15	5								

NOTES: Wire fill capacities calculated for a pole with a 4" x 4" x 2 1/8" [102mm x 102mm x 54mm] box. Larger boxes can be used if higher capacity is needed.

All of the standard profiles can be easily modified. Contact the factory or the field sales representative for specifics.



NOTES

NOTES

NOTES



Electrical Wiring Systems

60 Woodlawn Street
West Hartford, CT 06110
Phone: 1.877.BY.LEGRAND (295-3472)
www.legrand.us
570 Applewood Crescent
Vaughan, Ontario L4K 4B4
Phone: 905.738.9195
www.legrand.ca

